



Summary

Request a quote

| Catalog | |
|------------------------------------|--|
| Fiber optic | 2 |
| Low Voltage | 2 |
| High Voltage | 2 |
| Wire Size/AWG | 24 - 20 |
| Socket / Receptacle | Socket / Receptacle - Fixed Panel Rear Mounted |
| Locking system | Push-pull |
| Jacket cable outside diameter [mm] | 8.90 - 9.50 mm |
| Size | 3K |
| Series | 3K.93C.Y - SMPTE Hybrid |

Technical details

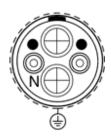
Electrical Configuration

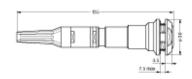
| • | | | |
|--------------------------------------|---|--|--|
| Contact Termination Low voltage | Crimp | | |
| Fiber optic | 2 | | |
| Insert configuration value | 3K.93C - 2 FO Type F2, 2 HV + 2 LV | | |
| Rated current | 10 Amps | | |
| Cable type | Cable type: A SMPTE 311M or EBU R100 S | | |
| Low Voltage | 2 | | |
| High Voltage | 2 | | |
| Wire Size/AWG | 24 - 20 | | |
| Form & Material | | | |
| Shell style / Model id | PE - Fixed receptacle, nut fixing, cable adapter, with bend relief nut (back panel mounting) | | |
| Socket / Receptacle | Fixed Panel Rear Mounted | | |
| Housing material | Special housing (see notes for details) | | |
| Locking system | Push-pull | | |
| Keying | 5 keys (alpha=95, beta=115, gamma=20, delta=30, plug: female LV, male HV, female FO contacts) | | |
| Variant | Nut for fitting a bend relief | | |
| Weight | 104.45 g | | |
| Environment | | | |
| Environmental protection (IP rating) | IP68 | | |
| Minimal temperature | -40°C / +80°C | | |
| Climatical Category | 50/175/21 | | |
| Humidity (max) | <=95% [at 60 deg C /140 F] | | |
| Shielding (min) | 95 dB (10 MHz) | | |
| Shielding (min) | 80 dB (1 GHz) | | |
| Shock Resistance | 100 g [6 ms] | | |
| Vibration | 15 g [10 Hz - 2000 Hz] | | |
| Cable fixation | | | |
| Cable termination protection | For cable bend relief | | |
| Fixation type | Cable collet | | |
| Jacket cable outside diameter [mm] | 8.90 - 9.50 mm | | |

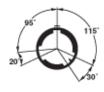
https://www.lemo.com/int_en/solutions/specialties/3k-93c-y-smpte-hybrid/pew-3k-93c-ysec96z.html

LEMO products and services are provided "as is". LEMO makes no warranties or representations with regard to LEMO product & services or use of them,

Drawings







Dimensions

| | М | E | Α | L | |
|-----|------|-----|------|------|--|
| mm. | 4.5 | 7.5 | 30 | 135 | |
| in. | 0.18 | 0.3 | 1.18 | 5.31 | |